HAND HYGIENE

Protect yourself and others from the spread of illnesses. It is important to wash your hands:

- · After coughing or sneezing
- · When caring for the sick
- · Before, during and after you prepare food
- · Before eating

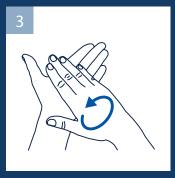
- · After toilet use
- · When hands are visibily dirty
- · After handling animals or animal waste



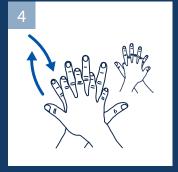
Wet hands with water



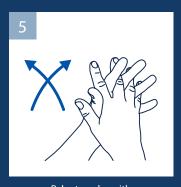
Apply enough soap to cover all hand surfaces



Rub hands palm to palm



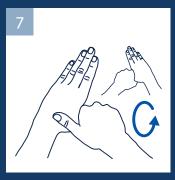
Right palm over left dorsum with interlaced fingers and vice versa



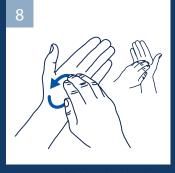
Palm to palm with fingers interlaced



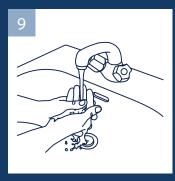
Backs of fingers to opposing palms with fingers interlocked



Rotational rubbing of left thumb clasped in right palm and vice versa



Rotational rubbing, backwards and forwards with clasped fingers of right hand in left palm and vice versa



Rinse hands with water



Dry thoroughly with single use towel



Use towel to turn off faucet



... and your hands are safe





Duration of the entire procedure: 40-60 seconds